


Unit 11, Gunnels Wood Park, Stevenage, Hertfordshire SG1 2BH Sales@elecro.co.uk | +44 (0) 1438 749474 www.elecro.co.uk



ESCALADE

The Escalade is a fully welded titanium spiral tube heat exchanger that has a high-pressure tolerance and is the perfect solution for most demanding applications.

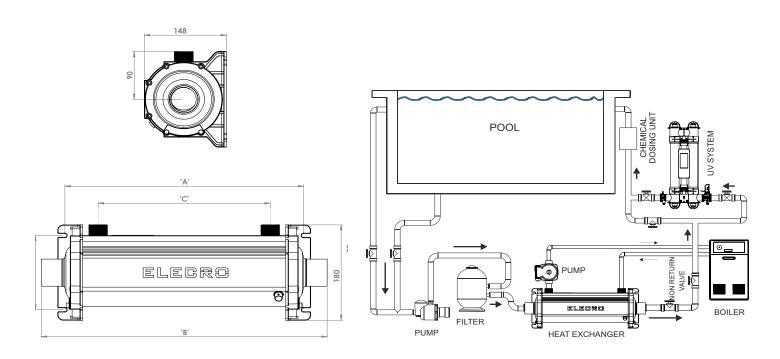


FEATURES

- Three models ranging from 30-kW to 75-kW
- High efficiency, titanium spiral coil is fully immersed in the secondary chamber
- · Coiled grade 1 titanium primary casing
- \cdot Salt and sea water compatible
- 30 bar (primary) and 5 bar (secondary) pressure tolerance
- \cdot Low pressure drop

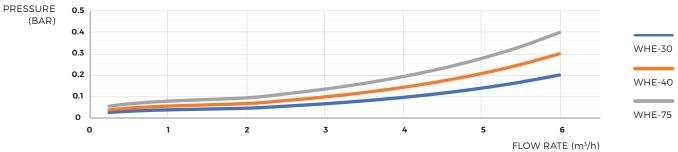
- With optional Smart Touchscreen Controller and Booster Pump
- \cdot Temperature and flow sensor port
- · Floor or wall mountable

TECHNICAL DRAWINGS

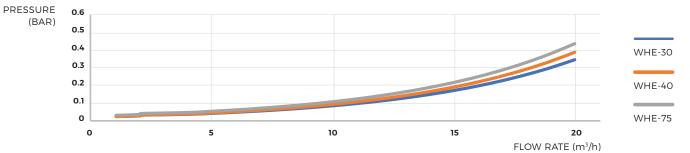


PRESSURE DROP

PRESSURE DROP PRIMARY CIRCUIT



PRESSURE DROP SECONDARY CIRCUIT



SPECIFICATIONS

PRIMARY CIRCUIT

	Constant Mittania		
SECONDARY CIRCUIT			
WORKING PRESSURE	30 bar maximum		
WATER CONNECTIONS	1" BSP male fittings		
FLOW TUBE	Coiled grade 1 titanium		

FLOW TUBE	Grade 1 titanium
WATER CONNECTIONS	1.5" BSP female fittings
WORKING PRESSURE	5 bar maximum

MODELS

PRODUCT CODES	STANDARD POWER OUTPUT	DIMENSIC	DN DIMENSIO	N DIMENSION 'C'	NET WEIGHT	GROSS WEIGHT	VOLUME
	FOWEROOFF	mm	mm	mm	kg	kg	m ³
WHE-30	30-kW (102K BT	U) 382	476	262	3.0	3.9	0.055
WHE-40	40-kW (136K BT	J) 430	515	310	3.2	4.1	0.055
WHE-75	75-kW (256K BT	U) 674	759	554	4.9	6.2	0.075
STANDARD OUTPUT		PRIMARY PRESSURE LOSS	SECONDARY FLOW	SECONDARY PRESSURE LOSS	ΔT 50°C	ΔT 60°C	ΔT 70°C
		Bar	m³/h	Bar	kW	kW	kW
30-kW	1.1	0.061	12	0.05	26	30	34
40-kW	2.4	0.068	15	0.05	34	37	40
75- kW	3.0	0.068	18	0.07	54	64	75

